



Community Health Needs Assessment 2018 HSHS St. Vincent Hospital

An assessment of Brown County, Wisconsin was conducted jointly by HSHS St. Vincent Hospital, Bellin Health, Aurora Bay Care, Brown County Health Department, DePere County Health Department and United Way.

Provisions in the Affordable Care Act (ACA) require charitable hospitals to conduct a Community Health Needs Assessment (CHNA) and adopt implementation strategies to meet the needs identified. The CHNA is a systematic process involving the community to identify and analyze community health needs as well as community assets and resources in order to plan and act upon priority community health needs. This process results in a CHNA report which is used to develop implementation strategies based on the evidence and assets and resources identified in the CHNA process.

Triennially, HSHS St. Vinent Hospital conducts a CHNA and adopts an implementation plan by an authorized body of the hospital in the same tax year, and makes the report available to the public. The hospital's previous CHNA report and implementation plan was conducted and adopted in FY2015.

In FY2018 (July 1, 2017 through June 30, 2018), HSHS St. Vincent Hospital conducted its CHNA in partnership with representatives from the community. Upon completion of the CHNA, the hospital developed a set of implementation strategies and adopted an implementation plan to address priority community health needs. The population assessed was Brown County, Wisconsin. Data collected throughout the assessment process was supplemented with qualitative data gathered through a CHNA steering committee with broad community representation, secondary data report, and the opinions of community key stakeholders obtained via a "Needs Assessment Summit" held in October 2017 at Lambeau Field in Green Bay.

Identification and prioritization of needs: The following health needs were identified based on burden, scope, severity and urgency of the health need; the health disparities associated with the health need; the importance the community places on addressing the health need; the community assets and resources that could be leveraged through strategic collaboration in the Hospital's service area to address the health need; the secondary data sources; and local expertise and input.

Health needs:

- Alcohol and other drug abuse (AODA)
- Mental health
- Physical activity, obesity and nutrition

Oral health was top priority for the Brown County FY2015 CHNA. A consensus was reached that ongoing efforts should be sustained.

Implementation plan development: As part of the engagement process with key stakeholders, attention was given to natural partnerships and collaborations that will be used to operationalize the implementation plan. The implementation plan is considered a "living document" – a set of strategies that can be adapted to the lessons learned while implementing community benefit activities and initiatives relevant to the priority needs. The broader set of community health needs will continue to be monitored for consideration as future focus areas.



Community Health Needs Assessment



Community Conversations

 Stakeholders participate in the CHNA through discussions at various gatherings in Brown County. e.g. legislative breakfast, taskforce meetings etc.

Secondary Data Deport

 Develop a comprehensive health profile of Brown County from secondary data sources

Priority Issue Identification

 Present data to the community with the aim of obtaining input on perceived top priorities

Hospital background

HSHS St. Vincent Hospital is a non-profit community hospital located in Brown County, Wisconsin. For more than 130 years, the hospital has been the leader in health and wellness in Brown County. HSHS St. Vincent Hospital provides a wide range of basic inpatient and outpatient services.

HSHS St. Vincent Hospital partners with other area organizations to address the health needs of the community, living its mission *to reveal and embody Christ's healing love for all people through our high quality Franciscan health care ministry*, with a preference for the poor and vulnerable. The hospital is part of Hospital Sisters Health System (HSHS), a highly-integrated health care delivery system serving more than 2.6 million people in rural and midsized communities in Illinois and Wisconsin. HSHS generates approximately \$2 billion in operating revenue with 15 hospitals and more than 200 physician practice sites. Our mission is carried out by 14,000 colleagues and 2,100 physicians who care for patients and their families in both states.

Hospital Sisters Health System has a rich and long tradition of addressing the health of the community. This flows directly from our Catholic identity. In addition to community health improvement services guided by our triennial CHNA process, the hospital contributes to other

needs through our broader community benefit program including health professions education, subsidized health services, research and community building activities. In FY2017, HSHS St. Vincent Hospital's community benefit contributions totaled more than \$39,012,119 million.

Current hospital services and assets

Major Centers & Services	Statistics	New Services & Facilities
 Cancer Center Cystic Fibrosis Center Emergency/Trauma Center Heart Center Joints inMotion Neuroscience Center Pediatric Center Rehabilitation Center Women's Center Dialysis services Home Health Center Hospice Care Intensive Care LIFELINE Medical Genetics Clinic Pain Management Palliative Care Imaging Services Respiratory Care Sleep Disorders Stroke Center Surgery Wound Care/Hyperbaric Medicine 	 Total beds -255 Total colleagues - 2,109 Bedside RNs - 625 Inpatient admissions -11,152 ED visits - 35,054 Births - 1,098 Inpatient surgeries - 2,382 Outpatient surgeries -5,527 Physicians on medical staff -104 Volunteers - 278 Community benefit - \$39,012,119 million 	 TAVR Spine Robot services Designated HSHS St. Vincent Children's Hospital Libertas SIMMan 3G DaVinci Robot Renovation Women and Infants Renovated OR with state of the art equipment

Hospital accreditations and awards Accreditations/Certifications

- Approved community cancer center program via American College of Surgeons Commission on Cancer
- JCAHO certified hospital/home health
- Designated HSHS St. Vincent Children's Hospital
- American College of Radiology accredited mammogram, ultrasound, CT, MRI & nuclear medicine programs
- Accredited by College of American Pathologist
- Certified by the Clinical Laboratory Improvement Amendments (CLIA) (CMS)
- Certified by Centers for Medicare & Medicaid services for dialysis
- Level II Trauma Center
- Joint Commission Disease Specific Certification in Stroke, and Hip/Knee Replacements:
 https://www.jointcommission.org/
 - The orthopedic certification process guides your path to better patient care by helping programs identify and measure areas for performance improvement and experience progress in areas such as surgical site infection rates, fall rates, enhanced patient education, length of stay, early ambulation, and pain management.
 - Certificate of Distinction for primary Stroke Centers

 The Joint Commission's Certificate of Distinction for Primary Stroke Centers
 recognizes centers that make exceptional efforts to foster better outcomes for
 stroke care. Achievement of certification signifies that the services you provide
 have the critical elements to achieve long-term success in improving outcomes. It
 is the best signal to our community that the quality care we provide is effectively
 managed to meet the unique and specialized needs of stroke patients. The Joint
 Commission's Primary Stroke Center Certification program was developed in
 collaboration with the American Stroke Association. It is based on the Brain
 Attack Coalition's "Recommendations for the Establishment of Primary Stroke
 Center"

https://www.jointcommission.org/certificate_of_distinction_for_primary_stroke_c enters /

- American Joint Replacement Registry
 HSHS St. Vincent Hospital can track and monitor replacement outcomes within our institution as well as compare our institution against national benchmark data via http://www.ajrr.net/ The AJRR data enables national, regional, and local benchmarking, supporting quality improvement.
- Blue Cross Blue Shield Distinction Center for Hip and Knee Replacements

Blue Distinction Centers are health care facilities and providers that are recognized for their expertise in delivering specialty care. Blue Distinction Centers (BDC) met overall quality measures for patient safety and outcomes, developed with input from the medical community.

• First Joint Commission Disease Specific Certification for Hip Fracture in the State of WI

Awards

- Practice Green Health Green Health Partner for Change & Greening the OR Recognition
- Leap Frog B Rating for Patient Safety

Community served by the hospital

Although HSHS St. Vincent Hospital serves Brown County and beyond, for the purposes of the CHNA, the hospital defined its primary service area and populations as Brown County. The hospital's patient population includes all who receive care without regard to insurance coverage or eligibility for assistance.

Demographic Profile of Brown				
County				
	Brown C	ounty	W	Ī
	2015	5	201	15
Total Population	254,7	17	5,742	,117
Median Age (years)	36.8	}	39)
Age	N	%		
0-14 years	52,021	20.4%	1,082	,933
15-44 years	101,867	101,867 40%		,335
45-64 years	68,659	27%	1,598,652	
65 years and over	32,170	12.6%	848,197	
Gender				
Female	128,3	84	2,890	,732
Male	126,333		2,851	,385
Race and Ethnicity				
White (Non-Hispanic)	220,204	86.5%	4,967,124	86.5%

Black or African American	6,011 2.4%		360,792	6.3%	
(Non-Hispanic)					
Native American or Alaska Native	5,756	2.3%	50,449	0.9%	
Asian (including Hmong)	7,709	3.0%	143,732	2.5%	
Hispanic or Latino	20,132	7.9%	364,558	6.3%	
Some Other Race	7,335	2.9%	96,057	1.7%	
Speaks language other than English at					
home					
English	89.5%	o	91	3%	
Spanish	6.5%)	4.6%		
Indo-European	1.2%)	2.0%		
Asian and Pacific Island	2.4%)	1/7%		
Other Languages	0.4%		0.4	%	
Median household income -2015	\$ 53,527		\$53.	357	
dollars					
Percent below poverty in the last 12	11.7%		13.0	13.0%	
months^					
Education level of adults 25 years and					
older- Sheboygan County					
Less than high school degree	9.4%		8.9%		
High school degree	31.3%		32.0%		
Some college/associates	31.4%		31.2%		
Bachelor's degree or higher	27.9%		27.8%		

Data from American Community Survey 2015 estimates. Accessed at:

 $https://factfinder.census.gov/faces/tableservices/jsf/pages/productview.xhtml?pid=ACS_15_5YR_DP05\&prodType=table,\\ https://factfinder.census.gov/faces/tableservices/jsf/pages/productview.xhtml?pid=ACS_15_5YR_S1601\&prodType=table,\\ and https://factfinder.census.gov/faces/tableservices/jsf/pages/productview.xhtml?pid=ACS_15_5YR_S1501\&prodType=table,\\ on March 19, 2018$

Process and methods used to conduct the assessment

HSHS St. Vincent Hospital collaborated with member health systems that make up Beyond Health (Brown County Public Health, City of De Pere Public Health, Aurora Baycare, Bellin Health, HSHS St. Mary's and HSHS St. Vincent Hospitals, and Brown County United Way) to plan, implement and complete the Brown County community health needs Assessment. Beyond Health was formed to improve the health of Brown County residents by conducting periodic community health needs assessments and leading community-wide action planning teams.

Internal

HSHS St. Vincent Hospital spent more than a year developing the CHNA, identifying and prioritizing community health needs for its service area and formulating an implementation plan to guide ongoing population health initiatives with like-missioned partners and collaborators. These planning and development activities included the following internal and external steps:

- Convened the HSHS Eastern Wisconsin Division community benefit team
- Determined internal capacity for the collaborative process
- Allocated monetary resources to support the community-wide effort
- Presented to Leadership to gain permission for colleagues to track and document community benefit efforts in CBISA
- Shared the results of the CHNA and obtain feedback for the implementation plan from the Hospital Advisory Committee
- Presented CHNA and implementation plan to HSHS St. Vincent Hospital Board for approval

External

HSHS St. Vincent Hospital also leveraged existing relationships to gain additional insights into the community health needs in the hospital's service area. External components and steps included:

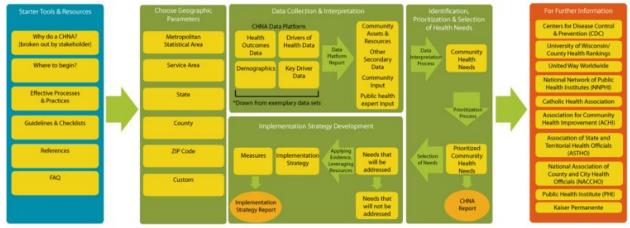
- Identified the methodology to be used for this update
- Utilized the Green Bay Press-Gazette to conduct a community survey
- Collaborated with key stakeholders/Beyond Health in the planning of the summit
- Analyzed data from 2017 Community Health Needs assessment Summit at Lambeau Field and the minimal responses that were received from the Press-Gazette survey
- Worked with the CHNA committee to determine priorities
- Worked with CHNA committee and subject matter experts to develop action plans for the community health improvement plan
- Worked with CHNA committee to review community health improvement plan

Defining the purpose and scope

The purpose of the CHNA was to 1) evaluate current health needs of the hospital's service area, 2) identify resources and assets available to support initiatives to address the health priorities identified, 3) develop an implementation plan to organize and help coordinate collaborative efforts impacting the identified health priorities, and 4) establish a system to track, report and evaluate efforts that will impact identified population health issues on an ongoing basis.

Data collection and analysis

The overarching framework used to guide CHNA planning and implementation is based on the Catholic Health Association's (CHA) Community Commons CHNA flow chart below:



Adapted from the work of Kaiser Permanente.

Data sources

The CHNA process utilizes both primary and secondary data. Some members of the various task forces/action teams in Brown County were enlisted to compile a secondary data report to supplement the primary data. This report summarizes the demographic and health-related information for Brown County.

- County Health Rankings and Roadmaps
- American Community Survey Census Bureau
- Wisconsin Department of Health Services Data & Statistics
- Wisconsin Interactive Statistics on Health (WISH)
- Life Study Brown County
- Brown County Health and Human Services
- Live 54218
- Bureau of Labor Statistics

The data was gathered into a written report/presentation and shared with community members at key community leader meeting (described below).

<u>Input from persons who represent the broad interests of the community</u>

HSHS St. Vincent Hospital is committed to addressing community health needs in collaboration with local organizations and other area health care institutions. In response to the FY2015 CHNA, the hospital planned, implemented and evaluated implementation strategies to address the top three identified community health needs: mental health, alcohol and other drug abuse (AODA), physical activity and nutrition, in addition to oral health which had been continued from the FY2012 CHNA. This year's assessment expanded on that collaboration, actively seeking input from a broad cross-section of community stakeholders. The goal was to reach a consensus on priorities for which to focus human, material and financial resources.

CHNA needs assessment summit

Beyond Health steering committee brought together community stakeholders to participate in the CHNA process. The community health assessment data report was emailed to community stakeholders prior to the summit on Oct. 17, 2017. The presentation included links to other downloadable reports allowing participants to review data before the meeting. One hundred twenty-three individuals attended the summit held at Lambeau Field.



Save the Date

2017 Community Health Needs Assessment Summit

Tuesday, October 17 at Lambeau Field 8:00 a.m. to Noon

For more information contact: Anna Destree (Destree_AC@co.brown.wi.us) or Deborah Armbruster (darmbruster@mail.de-pere.org)



"Beyond Health" is the collaboration of Brown County Health Department, City of De Pere Public Health, Aurora Health Care, Bellin Health, St. Mary's and St. Vincent Hospitals, Brown County United Way and WI Division of Public Health, formed to improve the health of Brown County residents through conducting periodic community health needs assessments and leading community-wide action planning teams."

A presentation was given by members of the CHNA steering committee; Deborah Armbruster, Chris Culotta, Sara Inman, Tom Bayer, Laura Hieb, Sharla Baenen, Jennifer Schnell; and the Oral Health Taskforce Chair, Heidi Selberg.

The presentation included:

- Welcome, introductions and objectives of the day
- Healthy Wisconsin 2020 framework
- Social determinants of health and community data
- Focus on priority areas identified in the 2016 Brown County CHNA
 - Alcohol and other drug abuse (AODA)
 - Mental health
 - o Physical activity, obesity and nutrition
 - Oral health

The presentation focused on data reports, task force accomplishments and challenges, objectives/goals and recommendations. Following the presentation, steering committee members moderated round table discussions for stakeholders to identify their top three health priorities. These priorities were then voted on by stakeholders at the Lambeau Field and Brown County Public Health overflow site locations. Moderators received a total of 312 votes. After the summit, attendees were informed to expect a follow-up survey to provide feedback on event, express interests on involvement with action teams/task force, and to ask questions about data.

Steering committee

Anna Destree	Sharla Baenen	Jennifer Schnell
Brown County Public Health	Bellin Psychiatric Center	Aurora BayCare Med
Destree_Ac@co.brown.wi.us	Sharla.baenen@bellin.org	Center
		$\underline{Jennifer.Schnell@aurora.or}$
		g
Deborah Armbruster	Sara Inman	Andrea Kressin
De Pere Health Department	Brown County United Way	Brown County Public
damrmbruster@mail.de-pere.org	sarah@browncountyunitedway.o	Health
	rg	Schultz_AN@co.brown.wi.
		<u>us</u>
Laura Hieb	Jody Wilmet	Tom Bayer
Bellin Health, Chief Nursing Officer	Bellin Health	HSHS St. Vincent &
Laura.Hieb@bellin.org	Jody.wilmet@bellin.org	Mary's
		Tom.Bayer@hshs.org

Chris Culotta

WI DHS, Division of Public Health-NER Christophered.Culotta@dhs.wisconsin.g ov

Participants

- Aging and Disability Resource Center*
- Aids Resource Center of Wisconsin (ARCW)
- Ashwaubenon Schools
- Aurora Baycare Medical
- Center (ABMC)
- Aurora Behavioral
- Health UWGB
- Bay Area Community
- Council (BACC)
- Bellin College
- Bellin Health
- Bellin Psychiatric
- Center
- BOCE/etc.
- Brown County CTC*
- Brown County Board
- Brown County Board of Health*
- Brown County Child and Adolescent Behavioral Health*
- Brown County Health & Human Services*
- Brown County Public Health*
- City of De Pere
- City of De Pere Health Department*
- City of Green Bay Mayor
- City of Green Bay Parks & Recreation
- Community Volunteer
- Connections for Mental
- Wellness
- Darjune/EXPO
- Diocese of GB Catholic Charities*
- Ex Prisoner Opportunities
- Family & Childcare Resources of NEW*

- Foundations
- Green Bay Area Public Schools
- Howard Suamico Schools
- HSHS Libertas Treatment Center*
- HSHS St Vincent Hospital/ St Mary's Hospital*
- Integrated Community Solutions
- Intern School Social Worker (HSSD)
- Joshua BC Mental Health Task Force Connections for Mental Wellness*
- Live 54218
- NEW Community Clinic & Brown County Board of Health*
- NEW Community Clinic*
- Northeastern Wisconsin Technical College*
- Oconto County Public Health
- Oneida Nation
- Oral Health Partnership*
- Prevea Health
- Pulaski Community
- Schools
- Retired Law Enforcement De Pere
- Sherman Counseling
- St Norbert College
- United Way Brown County*
- UW Extensions
- UW Green Bay
- WI DHS Division of Public Health*
- WIC*
- Willow Creek Behavioral Health

Input from members of medically underserved, low-income and minority populations

Hospital Sisters Health System and HSHS St. Vincent Hospital are committed to promoting and defending human dignity, caring for persons living in poverty and other vulnerable persons, promoting the common good and stewarding resources. We believe that the CHNA process must be informed by input from the poor and vulnerable populations we seek to serve.

^{*}Denotes groups representing medically underserved, low-income and minority populations

Representatives of those organizations listed above, who work directly with their constituents, have extensive knowledge and quantifiable data regarding the needs of their service populations. Actively including these organizations in the CHNA process was critical to ensure that the needs of the most vulnerable persons in our communities were being shared and addressed in the CHNA process and development of related implementation strategies.

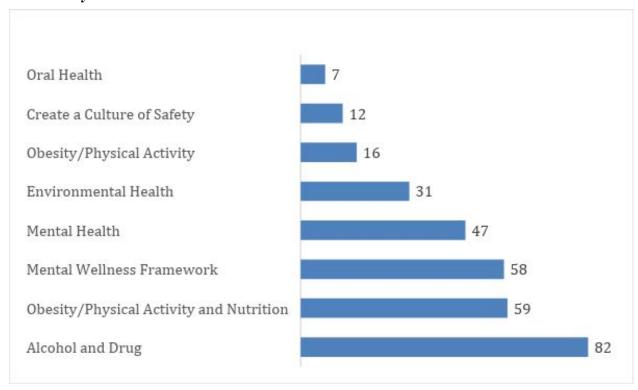
Input on FY2015 CHNA

No written comments were received regarding the FY2015 CHNA.

Prioritizing significant health needs

As part of the identification and prioritization of health needs, the HSHS St. Vincent Hospital considered the following: the estimated feasibility and effectiveness of possible interventions to impact these health priorities; the burden, scope, severity, or urgency of the health need; the health disparities associated with the health needs; the importance the community places on addressing the health need; and other community assets and resources that could be leveraged through strategic collaboration in the hospital's service area to address the health need.

Community Health Needs Assessment Summit Votes



Based on the CHNA planning and development process described, the following community health needs were identified:

- Alcohol and other drug abuse (AODA)
- Mental health
- Physical activity, obesity and nutrition

Following feedback from community leaders, it was agreed that ongoing efforts with oral health should be sustained.

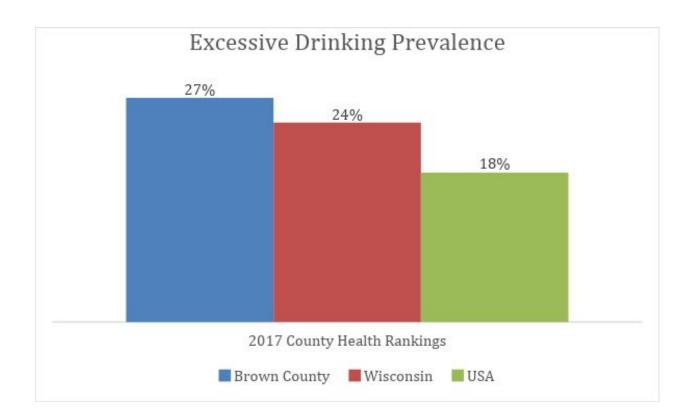
As an outcome of the prioritization process, the following community health needs were also identified, but will not be addressed directly by HSHS St. Vincent Hospital for the reasons indicated:

- Environmental health: Being a provider of health care services through inpatient and outpatient services, the hospital does not have the expertise or resources to take the lead on addressing this priority in the region. However, in our role as an employer HSHS St. Vincent Hospital is involved in many initiatives that contribute to helping our community members stay healthy (e.g. Double Your Bucks program helps community members receive healthy food at the farmer's market; recycling efforts lead to less waste and reduces our carbon footprint; Mission Outreach programs help recycle medical equipment and make it available to those who are in need, but do not have a means of obtaining such equipment).
- Creating a culture of safety: Being a provider of health care services through inpatient and outpatient services, the hospital does not have the the resources to address the various factors that affect safety in the region. HSHS St. Vincent Hospital does, however, lead daily huddles that examine our culture of safety and addresses safety issues immediately by 1) establishing action plans to address safety, 2) fostering an environment where safety issues are transparent and openly discussed, and 3) having colleagues complete a culture of safety evaluation annually.

Overview of priorities

In 2010, excessive alcohol use was responsible for approximately 88,000 deaths in the United States each year¹ and \$249 billion in economic costs.² In 2013, the economic cost of drinking was about \$6.8 billion in Wisconsin and \$318 million in Brown County.³

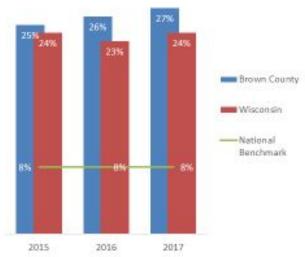
Currently, the Centers for Disease Control (CDC) defines binge drinking as four or more drinks per occasion for females and five or more drinks per occasion for males. This accounts for weight and metabolism differences. Previously, the CDC defined binge drinking as five or more drinks at one time, regardless of gender. According to the 2017 County Health Rankings report, Wisconsin and Brown County were the second and third worst states/counties in the nation among adults reporting excessive drinking (binge or heavy drinking).



Excessive Drinking Prevalence

Excessive drinking -either binge drinking, defined as consuming

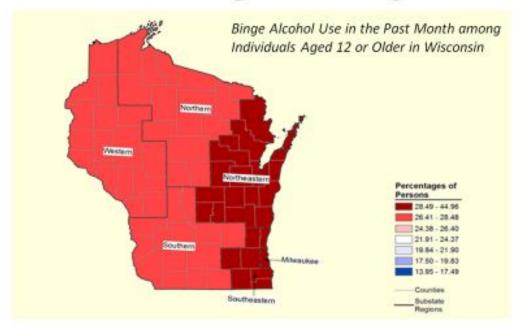
drinking, defined as consuming more than 4 (women) or 5 (men) alcoholic beverages on a single occasion in the past 30 days, or heavy drinking, defined as drinking more than 1 (women) or 2 (men) drinks per day on average



Excessive Drinking

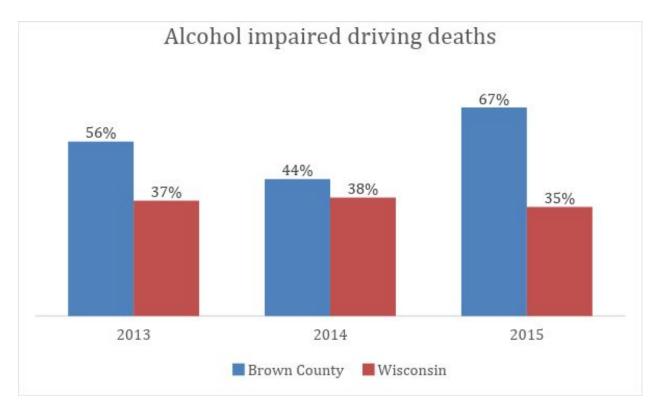
Source: County Health Rankings

Binge Drinking

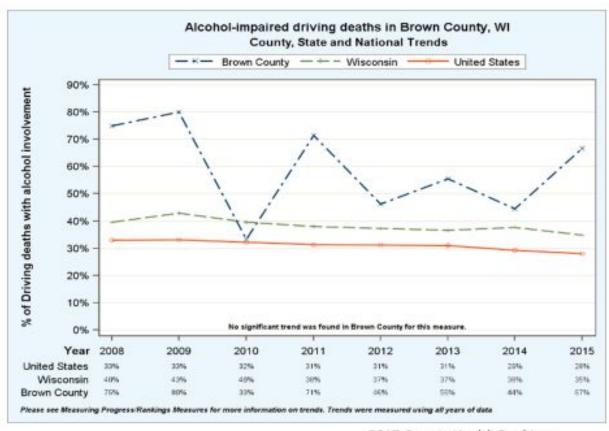


Source: SAMHSA, Center for Behavioral Health Statistics and Quality, National Survey on Drug Use and Health, 2012, 2013, and 2014

In 2015, 58 percent of alcohol related deaths in Wisconsin were due to acute conditions such as motor vehicle accidents, falls and poisoning.⁴ The proportion of motor vehicle deaths related to alcohol remain higher in Brown county compared with the state in general.

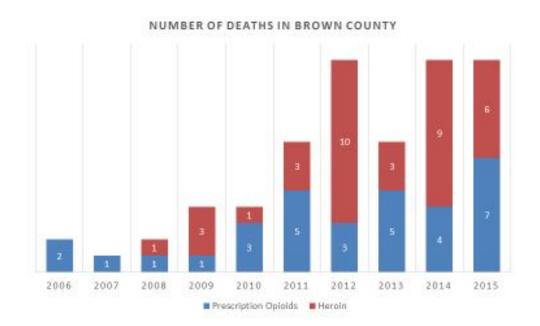


Source: County Health Rankings



2017 County Health Rankings

Effects of Drug Use



Source: Wisconsin Department of Health Services Publication on Opioids, 2015

Substance use

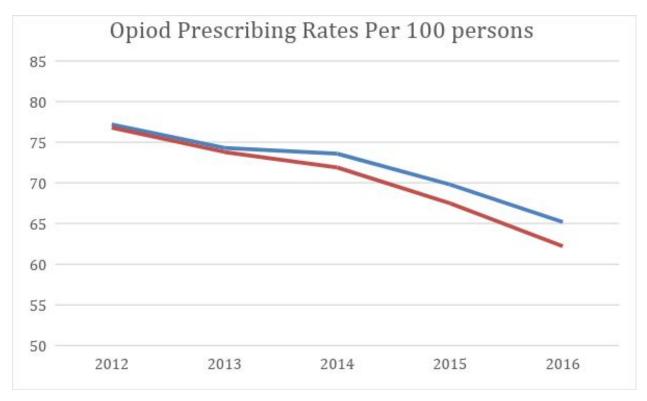
Drug overdose deaths and opioid-involved deaths continue to increase in the United States. The majority of drug overdose deaths (more than six out of 10) involve an opioid.¹ Since 1999, the number of overdose deaths involving opioids (including <u>prescription opioids</u> and <u>heroin</u>) quadrupled.² From 2000 to 2015, more than half a million people died from drug overdoses. Source: https://www.cdc.gov/drugoverdose/epidemic/index.html

The table below shows the number drug related deaths over 5 years in Brown County

Drug Class	2011	2012	2013	2014	2015
Heroin	3	10	3	9	6
Prescription Opioids	5	3	5	4	7

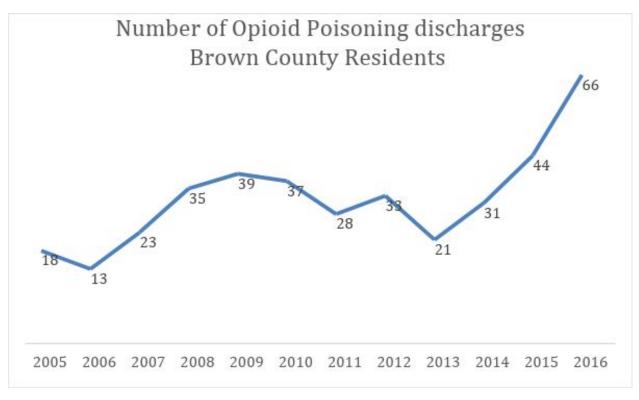
Source: Wisconsin Department of Health Services Publication on Opioids 2016

Opioid prescribing rates peaked nationally in 2012 and have continued to decline thereafter. Nevertheless, prescribing rates in Brown County continue to be higher than the state, even though there is a downward trend in the county.



Source: Centers for Disease Control; Quintiles; IMS Transactional Data Warehouse (TDW) 2006-2016

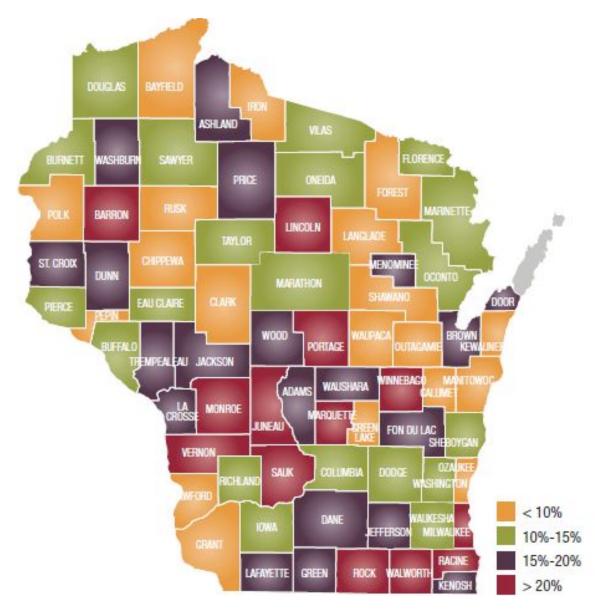
In Brown County, the number of emergency department visits due to opiate poisonings (also known as opiate overdoses) is on the rise compared to reference levels in 2005-2006. https://www.dhs.wisconsin.gov/wish/opioid/index.htm



Mental health

On average, in 2015, adults in Brown County and Wisconsin reported not having good mental health (stress, depression, emotional problems) for 3.4 and 3.5 days, respectively, in the past 30 days. Source: http://www.countyhealthrankings.org/

Available evidence show that children with Adverse Childhood Experiences (ACE's), a constellation of household dysfunction, neglect and abuse, are more likely to develop mental and physical health problems as they grow into adults (Wisconsin ACE Brief). There is a dose-response relationship between the number of ACE's and the risk of future health problems. The map below shows that 15-20 percent of Brown County adults have four or more ACE's.



Source: Wisconsin ACE Brief, 2011 and 2012 Data

Mental health needs continue to grow in the face of shortage of mental health providers in the state and county. In 2017, Wisconsin needed 247 more mental health providers to eliminate shortage.⁷ In the same year, there were more people per mental health provider in Brown County compared with state and national ratios.

Table 2:: Availability of Mental Health Providers in Brown County, 2017

Report Area	Estimated	Number of Mental	Ratio of Mental Health Providers
	Population	Health Providers	to Population(1 Provider per x
			Persons)

Brown	256,677	419	612.6	
County				
Wisconsin	5,745,786	9,813	585.5	
United	317,105,555	643,219	493	
States				

Source: County Health Rankings (via communitycommons.org), 2018

Mental illness is a risk factor for many unhealthy and unsafe behaviors, including self-harm and suicides. Suicide is a major public health problem as it is a leading cause of death especially among the youth. Source: https://www.healthypeople.gov/

Between 2014 and 2015, the number of completed suicides in Brown County dropped from 38 to 23.8 The suicide rates in Brown County and Wisconsin over an 11-year period were similar. The table below indicate that rates among age groups 18-24 and 45 -54 were proportionately higher in Brown County compared with Wisconsin.

Table 3: Suicide Rate per 100,000 population by Age Groups (2004-2015)

Suicide Rate per 100,000 population by Age Groups (2004-2015)								
Area	0-17	18-24	25-34	35-44	45-54	55-64	65+	Total
Brown County	2.2	16.9	16.3	18.1	24.5	17.8	8	14
Wisconsin	3.5	14.3	16.4	18.1	20	16.3	12.8	13.7

Source: Wisconsin Interactive Statistics on Health (WISH) Data System, 2016

Nutrition

Food security

The United States Department of Agriculture (USDA) defines food insecurity as lack of access, at times, to enough food for an active, healthy life for all household members and limited or uncertain availability of nutritionally adequate foods. In 2015, it was estimated that the food insecure population in Brown County needed an additional \$13.164 million to purchase enough food to meet their food needs. Source:

http://map.feedingamerica.org/county/2015/overall/wisconsin/county/brown

Table 4: Food insecurity statistics, 2015

Place	Number of people	Rate of food insecurity
Brown County	26,110	10.3%

Wisconsin 633,170 11%	
-----------------------	--

Source: Feedingamerica.org

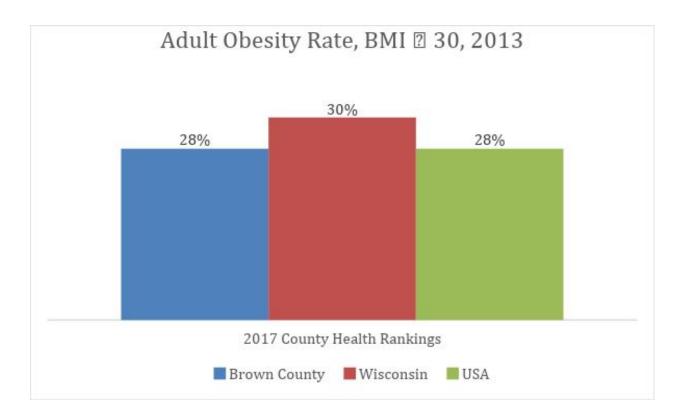
Obesity

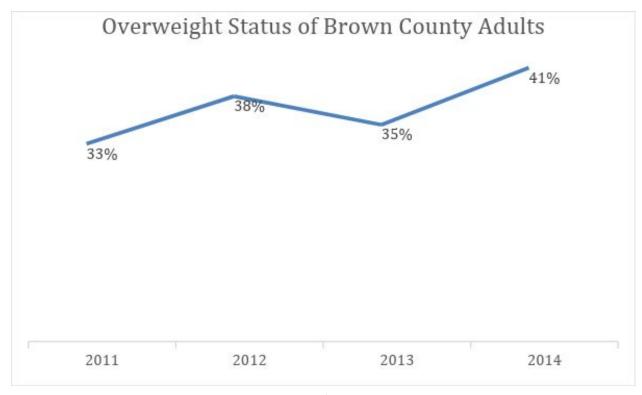
Obesity-related conditions include heart disease, stroke, type 2 diabetes and certain types of cancer. These are some of the leading causes of preventable death. The estimated annual medical cost of obesity in the U.S. was \$147 billion in 2008. The medical costs for a person who is obese was \$1,429 higher than those of normal weight.

Source: https://www.cdc.gov/obesity/data/adult.html

The Healthy People national 2020 goal for healthy weight is 34 percent. The unhealthy weight goal is 66 percent. The Healthy People 2020 goal for obesity is 31 percent.

In 2013, two out of three adults were overweight or obese in Wisconsin.⁹

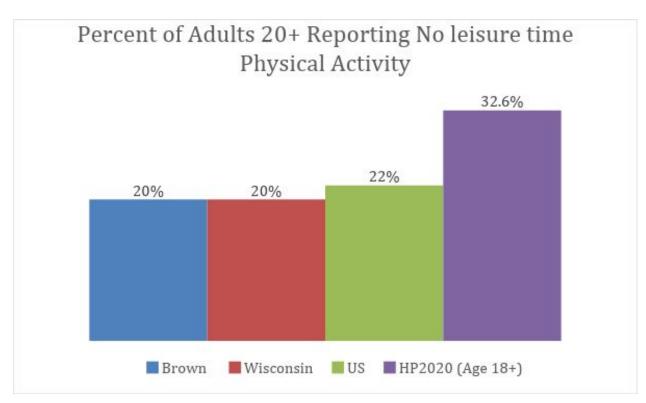




Source:2016 Brown County Life Study (Wisconsin BRFSS)

Physical activity

The recommended amount of physical activity by the Centers for Disease Control is moderate physical activity for at least 30 minutes on five or more days per week or vigorous physical activity for at least 20 minutes on three or more days per week. Moderate physical activity includes walking briskly, vacuuming, gardening or anything else that causes small increases in breathing or heart rate. Vigorous physical activity includes running, aerobics, heavy yard work, or anything else that causes large increases in breathing or heart rate. One in ten deaths among U.S. adults have been linked to physical inactivity. Sedentary adults pay \$1,500 more per year in health care costs than physically active adults. Eighty percent of U.S. adults do not meet recommended levels of physical activity needed to achieve health benefits. Source: https://stateofobesity.org/lists/least-physically-active-states/



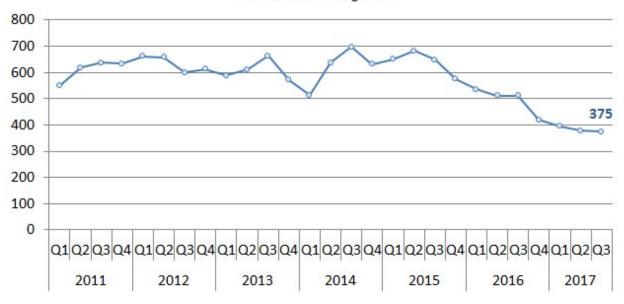
Source: County Health Rankings, 2017

Oral health

Oral health was identified as one of the health focus areas in the 2011 community health needs assessment. This was sponsored by public health and Green Bay health systems, and reaffirmed in the 2014 community health needs assessment. Green Bay continues to have a shortage of dental health professionals. There have been almost 2,500 preventable dental condition visits per year to Green Bay emergency departments. This was much lower in 2016; 61 percent Medicaid; 17 percent self-pay). The goal of sustaining this outreach is to continue to reduce the number of oral health related emergency department visits by adults and improve the oral health services available for Medicaid patients.

Green Bay Hospitals' Emergency Departments

Visits for Dental Diagnoses



Medicaid/Uninsured access to dental care, 2011 and 2017, number of operatories

	2011	2017
Children (OHP) Uninsured and MA	6 plus preventive services in 20 schools	16 plus preventive services in 25 schools
Adults MA (NEW Clinic)	3 - starting at the end of November 2011	12
Adults Uninsured (NWTC)	6 - one half day a week during school year	6 – one half day a week during school year

Dental care and medicaid

Medicaid beneficiaries are more likely to face barriers in accessing oral health care and poorer oral health outcomes than individuals with higher incomes. Among adults aged 19 to 64 who had family incomes of less than \$10,000, nearly half had at least one decayed tooth that had not been treated compared to only 17 percent of adults whose incomes were at least \$35,000. The

Medicaid reimburses 30-35 cents on the dollar for dental services. Many dentists in Wisconsin are not taking new Medicaid patients. The Medicaid patients with dental problems have no other place to go except the local emergency room.

Potential resources to address the significant health needs

As part of the focus group and key stakeholder meetings, community assets and resources that currently support health or could be used to improve health were identified. The following resources will be considered to develop the implementation plan to address the prioritized community health needs:

Hospitals and related medical groups

- HSHS St. Vincent Hospital
- HSHS St. Mary's Hospital Medical Center
- Prevea Health
- Bellin Health
- Aurora BayCare
- Brown County Health Department
- DePere County Health Department

Other community organizations and government agencies

- AODA
 - Area schools
 - Bars and restaurants
 - Beyond Health
 - Churches/faith communities
 - Connections for Mental
 - Wellness
 - Employers EAP
 - Legislators
 - Liquor stores checking
 - o IDs
 - Local media outlets
 - Mental health providers
 - Pharmacists checking
 - Recovery support groups

- Transportation companies
- o YMCA

Mental Health

- o Beyond Health
- Churches/faith communities
- Community businesses
- Connections for Mental Wellness
- Wellness
- Courts
- o Family Resource Center
- o Law enforcement
- Senior centers
- o The Aging and Disability Resource Center
- Treatment providers
- United Way of Brown County
- o YMCA

Nutrition

- o Beyond Health
- Culinary schools
- Employers
- o Family Resource Center
- o Farmers' markets coordinators
- Food bank and food pantries
- Health care providers
- Health systems
- Legislators
- Local restaurants/grocers
- Meals on Wheels
- Nutritionist/Dietitians
- Northeast Wisconsin Technical College (NWTC)
- Parents
- o Schools
- The Division of Public Health
- United Way of Brown County
- UW-Extension

- Oral health
 - Aging and Disability Resource Center (ADRC)
 - Northeast Wisconsin (NEW) Community Clinic
 - o NWTC
 - Oral Health Partnership
 - United Way
 - University of Wisconsin Green Bay (UWGB)

Next steps

After completing the FY2018 CHNA process and identifying the top priority health needs, next steps include:

- Collaborate with community organizations and government agencies to develop or enhance existing implementation strategies
- Develop a three-year implementation plan (FY2019 through FY2021) to address priority health needs identified in the FY2018 CHNA process
- Integrate the implementation plan into organizational strategic planning and budgeting to ensure alignment and allocation of human, material and financial resources
- Present to and gain approval of the CHNA report and implementation plan by HSHS St. Vincent Hospital's governing board in the same year that the CHNA was conducted
- Publicize the CHNA report and implementation plan on HSHS St. Vincent Hospital's website and make accessible in public venues such as town halls, etc.

Approval

The FY2018 CHNA report was adopted by the hospital's governing board on May 16, 2018.

References

- 1. Centers for Disease Control and Prevention (CDC). <u>Alcohol-Related Disease Impact</u> (ARDI) Web site.
- 2. Sacks JJ, Gonzales KR, Bouchery EE, Tomedi LE, Brewer RD. 2010 National and State Costs of Excessive Alcohol Consumption. Am J Prev Med 2015; 49(5): e73–e79.
- 3. Black PD, PaltzerJT. The Burden of Excessive Alcohol Use in Wisconsin. University of Wisconsin Population Health Institute, March 2013
- 4. Wisconsin Department of Health Services, Division of Care and Treatment Services and Division of Public Health. <u>Wisconsin Epidemiological Profile on Alcohol and Other Drugs</u>, 2016 (P-45718-16)
- 5. Hedegaard H, Warner M, Miniño AM. Drug overdose deaths in the United States, 1999–2016. NCHS Data Brief, no 294. Hyattsville, MD: National Center for Health Statistics. 2017/ CDC. Wide-ranging online data for epidemiologic research (WONDER). Atlanta, GA: CDC, National Center for Health Statistics; 2016. Available at http://wonder.cdc.gov
- 6. The Influence of Adverse Childhood Experiences on the Health of Wisconsin Citizens in Adulthood, 2015. Madison, WI: Child Abuse and Neglect Prevention Board
- 7. Bureau of Health Workforce, Health Resources and Services Administration (HRSA), U.S. Department of Health & Human Services, <u>Designated Health Professional Shortage</u>
 <u>Areas Statistics: Designated HPSA Quarterly Summary, as of December 31, 2017.</u>
- 8. Life Study; A Community Assessment for Brown County Wisconsin, 2016. Available at http://lifestudy.info/
- 9. Hatchell K, Roubal AM, Catlin BB, Timberlake K. Opportunities to Make Wisconsin the Healthiest State, University of Wisconsin Population Health Institute, 2015

Appendix X

Evaluation of the impact of any actions that were taken, since the immediately preceding CHNA conducted in FY2015, to address significant health needs identified.

In FY2015, HSHS St. Vincent Hospital conducted a Community Health Needs Assessment (CHNA). Primary and secondary data was gathered from multiple sources to assess the hospital's primary service area. Based on the data and the prioritization process, the following priority community health needs were selected:

- Oral Health
- Mental Health
- Substance Use
- Physical Activity and Nutrition
- Access to Care

The FY2015 Implementation Plan outlined the strategies that the hospital would undertake to address the priority community health needs identified through the CHNA process. Evaluation of the impact of the actions that were taken in response to the hospital's FY2015 CHNA follows.

Oral Health: The hospital continued support of the development, implementation and/or continuation of strategies to improve oral health.

<u>Outcomes</u>: Continued to lead the activities of the community Oral Health Task Force, which has its own three-year plan with goals and outcome measures.

Supported Public Health's efforts to retain fluoridation in public health water supplies via testimony when requested.

Subsidized the rent guarantee necessary for the NEW Community Clinic dental clinic to secure a HRSA grant to expand their services and assisted with the design cost for the center. Supported the efforts of the oral surgeons to provide their services free of charge at NEW Clinic by subsidizing the cost of a staff person to gain the necessary medical clearances and consent forms for patients—many of whom are elderly and/or disabled and need consent from guardians.

Covered the costs of a dental hygienist employed by the Brown County Oral Health Partnership to offer services in the Ashwaubenon school district to expand the services to children in other school districts

Served on the boards for NEW Community Clinic and Oral Health Partnership and played significant roles in their governance (e.g., Vice President on NEW Clinic board; search committee member for OHP and lead the announcement process for the new executive director)

Covered the cost of a nurse employed by the NEW Community Clinic, a Federally Qualified Health Center to assist the volunteer physicians who see patients with acute needs at their Bodart Street location.

Mental Health: The hospital continued support of the development, implementation and/or continuation of strategies to improve mental health.

<u>Outcomes</u>: The hospital actively participated in the development of the Connections for Mental Wellness. which is a collaboration of agencies and organizations designed to reform the mental health delivery system in our community. The hospital led the strategic planning process, wrote portions of a grant application that resulted in a major seven-year grant from Medical College of Wisconsin, and hospital colleagues served on the steering committee.

Substance Use: The hospital continued support of the development, implementation and/or continuation of strategies to address AODA.

<u>Outcomes</u>: The hospital partnered with Prevea Health to implement the Treatment Intervention Prevention Services (TIPS) program, a program for non-violent opioid abusers that provides treatment and deferred/dismissed prosecution upon successful completion of the treatment process. Actions included subsidizing scholarships for a residential treatment program and arranging to have the first dose of Vivitrol donated.

The hospital continued to support the activities of the community action planning team, which has its own three-year plan with goals and outcome measures.

The hospital continued to work with Public Health and our community partners to identify and implement at least one new evidence-based community program that addresses one of the identified health priorities.

Physical Activity and Nutrition: The hospital continued support of the development, implementation and/or continuation of strategies to improve physical activity and nutrition.

Outcomes: The hospital developed and implemented a "Plant a Row" program in the HSHS Eastern Wisconsin Division (four hospitals) as "food and nutrition" was a health focus area in all our markets. Supported the "double your bucks" program at farmers' markets in Green Bay, DePere and Oneida to enable EBT recipients to buy double the amount of fresh fruits and vegetables.

Supported the Boy Scout "Scouting for Food" food drive, which utilized guidelines developed by the local food and nutrition group to encourage donors to contribute healthy foods.

The hospital continued to support the activities of the community action planning team, which has its own three-year plan with goals and outcome measures.

The hospital continued to work with Public Health and our community partners to identify and implement at least one new evidence-based community program that addresses one of the identified health priorities.

Access to Care: The hospital continued support of the development, implementation and/or continuation of strategies to improve access to care.

<u>Outcomes</u>: Assisted community members to enroll in insurance products through the market place or to enroll in BadgerCare through certified application counselors and educational sessions. Subsidized the cost of an income maintenance worker to assist with immediate enrollment in BadgerCare. Assistance.

Provided free and discounted laboratory and radiology services to NEW Community Clinic, an FQHC. More than 70 percent of patients indicated the clinic's care prevented a trip to the emergency department. Provided more than \$100,000 to support acute care clinic operations

NEW Community Clinic's Northeast Wisconsin Technical College location, as well as funds to help support operating costs associated with the oral surgeon's services at the dental clinic.

Assisted more than 2,900 people by screening and applying for the appropriate assistance, such as SSDI or medical assistance, including providing certified application counselors to assist patients in understanding and using the new health insurance marketplace.

Hospital employees provided information at educational and public forums. Many underserved and uninsured of our community attend these events.

The hospital donated more than \$21,000 in diagnostic services supplies to the missions.

The hospital in partnership with HSHS St. Mary's Hospital Medical Center and Bellin Health, supported Unity Hospice, a provider of appropriate and compassionate care for the terminally ill.

Provided the Sexual Assault Nurse Examiner (SANE) program to provide care and assistance for anyone who has been sexually assaulted. The program is available around the clock for victims of sexual assault, male or female, infant to elderly, and is the only regional site for such care.

Provided \$523,175 in family support services. Professionals at the hospital assisted more than 4,100 people by screening and applying for the appropriate assistance, such as SSDI or Medical Assistance when they came to the hospital in a time of medical need. This included providing certified application counselors to assist patients in understanding and using the new insurance marketplace.

Paid for more than \$15,442 in uncompensated ambulance and other vehicle rides for patients, either to or from the hospital or to help them get to their doctor appointments elsewhere.

Provided free support programs including cancer survivor and grief care.